This is the Tri-Arrows / Logan Aluminum specification for OPS material.

1. Definition

Old Painted Siding (OPS) - Shall consist of clean old alloy aluminum sheet of two or more alloys, free of foil, venetian blinds, castings, hair wire, screen wire, food or beverage containers, radiator shells, airplane sheet, bottle caps, plastic, dirt, and other non-metallic items. Deliveries containing poly-coat, slitter trim, coils, coils mixed with bales, stacked/laminated sheets in bales or pales, shrink wrapped, cardboard wrapped, or gaylord boxes will **NOT** be accepted.

Maximum material thickness is 3/16" and must be shreddable.

2. Purchase Order Contingency

Each purchase order or contract is contingent upon the supplier's acceptance of these terms. Supplier acknowledges that delivery of any material to TAA / Logan shall be deemed acceptance of these terms, and agrees that any terms and conditions contained in a proposal, quotation, acknowledgement, acceptance, invoice, or other document of supplier which are different from or in addition to these terms and conditions shall not constitute a part of the purchase order and are hereby expressly rejected, and that no employee of TAA nor Logan is authorized to or may, waive nor modify these rights

3. Supporting Documentation

Shipping documentation must accompany each load. The documentation must be either provided by the driver or affixed to the shipping container. The documentation must be accurate and clearly state the following:

- Purchase order number
- Appointment Number
- Bill of Lading number
- Material Classification
- Material Source (yard/origin)
- Items Shipped
- Piece Count of each material type
- Gross, tare weights of each material type

Incorrect/missing information on the shipment documentation may result in either a delay in unloading or in a rejection of the receipt of the material.

3.1 Split Loads

Documentation must support the material on the truck. The recommendation for loading split loads is to load the material type with the greatest quantity first. Then load the material type with the second greatest quantity next. Then the remainder of the material can be loaded. **No more than 3 material types per load.**

4. Insurance

OPS Specification Page 1 of 11

^{*}All Inbound scrap deliveries MUST include the origin location on the provided Bill of Lading*

Each vendor selling scrap or metal to TAA / Logan shall have and maintain adequate minimum insurance coverage including but not limited to, general and product liability insurance coverage, protective of both TAA / Logan and supplier from any and all claims and liabilities for property damage, personal injury, death, and economic damage, that arise from the material and associated activities, hereunder, endorsed as required, at all times while conducting business with TAA / Logan.

5. Material Safety Data Sheet

Per the requirements of 29 CFR 1910.1200, the supplier, vendor, or importer must provide a Material Safety Data Sheet (MSDS) for the metal or scrap sold to TAA.

6. OPS Bale Types

OPS is acceptable in Bale form for all bulk density less than 25 lb./cubic ft

Table 6.1 Acceptable and Unacceptable OPS Bale Types and Bulk Density Values

Logan Package Code Bale	Industry Name Standard Bale	BULK DENSITY 14-25 lb./ft ³	Logan Bale/Bundle Size Volume >30 cubic ft each Bale 24-40" x 30-52" x 40-72"	Acceptable / Not Accepted Acceptable
HD Bale	Hi Density Bale,	25-30 lb./ft ³	Volume >40 cubic ft each Bale 24-40" x 30-52" x 40-72"	NOT ACCEPTED
Biscuit	Biscuit- Densified	35-55 lb./ft ³	Weight <50 lb. per biscuit Bale 41-44" x 51-54" x 54-65" Biscuit 10-13"x101/4-20"x 61/4-9"	NOT ACCEPTED
HD Briquette	Bricks, Briquettes	>55 lb./ft ³	Weight < 4,000 lb. per Bale Bale 24-40" x 30-52" x 40-72" Brick A12-24" x B12-24" x 8-48" where A=B	NOT ACCEPTED

7. Contamination

The presence of the following items in a load of UBC material may be deemed reason for DOWNGRADE or REJECTION. See Section 11. Items include, but are not limited to:

- a) Paper
- b) Iron & Steel, brass, bronze and other nonferrous metals
- c) Batteries
- d) Rocks, dirt, sand and glass
- e) Rubber, foil, pie pans, and wood
- f) Insulated beverage containers
- g) Excessive Moisture Please note that loads with a moisture level greater than 4% of the load weight will be subject to a weight deduction (financial penalty) or rejection.
- h) Plastic This includes both free plastic and/or plastic added to UBC during the manufacturing process such as plastic label sleeves, plastic in bottle caps, plastic screw tops, nitrous widget balls, plastic nitrous tops, etc.

OPS Specification Page 2 of 11

- i) Food cans, steel cans, other non- beverage cans.
- j) Oxidation.

8. Material Packaging Specifications

Improper packaging is grounds for rejection. TAA / Logan accepts Bales, high density Bales, and Biscuit forms of Class 1 in appropriate packaging as listed below. Failure to follow these packaging specifications is cause for downgrade or rejection.

8.1 Bales

See Table 6.1 for dimensions and bulk density.

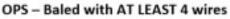
Proper Banding:

- Wire Ties minimum 4, maximum 10
 - o Wire 10-gauge aluminum or
 - o Wire 13-gauge steel
- Banding minimum 4, maximum 6
 - o Bands 5/8" x 0.020" steel or
 - o Bands 5/8" x 0.036" plastic
- Bales should separate into sections when banding/wire is cut
- Bales of uniform size are preferred.
- Use of support sheets (cardboard, plastic, etc.) is not acceptable.

OPS Specification Page 3 of 11

Examples of Proper Packaging







OPS - Baled with wires and pallet

Examples of Improper Packaging



Plastic Wrap

OPS Specification Page 4 of 11

9. Material Downgrade/Rejection

Material that does not meet the requirements of this specification *OR* additional appropriate requirements set forth in the purchase order may be subject to Downgrade or Rejection.

9.1 Downgrades

If the material is deemed acceptable by an assignable downgrade of the material, the vendor has two options:

- **Option 1** The vendor can accept a downgrade of the material accompanied by an adjustment to the terms of the purchase of the material.
- **Option 2** Vendor can arrange to have the material picked up and removed from Logan property

Vendor has 48 hours after receipt to dispute a downgrade, after which, the load will be automatically accepted with the associated downgrade.

Examples of Old Painted Siding Downgrades

OPS Specification Page 5 of 11



Steel



Dirt and Debris



Dirt and Debris



Dirt and Debris

9.2 Rejections

OPS Specification Page 6 of 11

If the material in a load is inspected and REJECTED based on the specification, purchase order, or other reasonable means then the Vendor will take the load back per the Commercial Agreement or Purchase Order with TAA. Due to space limitations, all rejected material must be removed as soon as possible. Material rejected at the time of delivery will automatically be reloaded on the truck it was delivered on. Material rejected and off-loaded will have two working days to be removed from Logan Aluminum. If the rejected material has not been removed in the allotted time, a truck will be scheduled for pickup and the material sent collect to the vender or location of the vendor's choice. The vendor is responsible for costs of shipping and return for rejected materials.

9.3 Other Safety Items Deemed Reasons for Rejection

The presence of any amount of the following items in a load of OPS are hazardous to the customers and employees of Logan Aluminum and their Associates and as such are cause for immediate rejection and potential disqualification due to the threat they pose. Items include, but are not limited to:

- a) **Butane lighters** Butane lighters can have the strength of three sticks of dynamite when submerged into molten metal. More commonly found in OPS loads, and sometimes seen on the floor of the truck when unloading
- b) **Medical waste/hypodermic needles -** Needles, surgical gloves, medical waste, etc. will not be accepted. Logan Aluminum is not set up to process/deal with this type of material
- c) Ordinance, ammunition, or explosive subassemblies, live rounds, or scrap of any kind Explosion potential for both shredding and melting operations. The assumption is, if there is one in the load there may be additional ones that are not visible and there is no guarantee that there are no live rounds.
- d) Liquid storage and transfer vessels that can contain residual liquids (fuel/oil/antifreeze) These tanks have both a potential closed container risk as well as the risk associated with flammable liquid/fumes. Material should be shredded and allow to be dried or verified that no fuel is present prior to melting or rejected.
- e) **Fertilizers/oxidizers** Fertilizer is an oxidizer. When an oxidizer (Nitrates/Sulfates etc.) are mixed with molten metal a violent reaction will occur. It takes very little material to create an explosion
- f) Closed Containers Closed containers can include but are not limited to oxygen tanks, fire extinguishers, crimped closed tubing, Freon tanks, aerosol cans, beer kegs, and baseball bats. Closed containers can develop extreme pressure when submerged in molten metal. Once the pressure reaches the burst limit of the vessel it can spray molten metal or present additional explosion potentials
- g) **Hazardous Chemicals** Hazardous chemicals such as PCB's, pesticides, asbestos, etc. or loads that are labeled to include these materials will not be accepted
- h) Free lead
- i) Radioactive sources or Materials displaying Radioactive Warning Labels Materials that fail to pass the gate radiation detector inspection process and any materials with a radioactive warning label will be rejected and returned following regulatory guidelines
- i) Unidentifiable materials/substance
- k) Infestation of the OPS by insects, rodents, etc.
- I) Batteries (lead cell)
- m) Excessive hydrocarbons

OPS Specification Page 7 of 11

Examples of Old Painted Siding Rejections



Compacted Coils




Compacted Coils





Material Exceeding 3/16 Thickness

Material Exceeding 3/16 Thickness





Pipe and Conduit

OPS - Coils

OPS Specification Page 8 of 11

10. General Inspection

10.1 Inspection Report Documentation

Documentation of the inspection reports will be supplied in order to expedite settlement of issues such as weight discrepancies, downgrades and rejected loads.

10.2 Quality Verification

Each load will be inspected upon delivery. The material will be verified that it meets the criteria established within the purchase specification agreement. The material will be inspected for items such as excessive moisture, oil, dirt, garbage, plastic, glass, non-aluminum contaminants, aluminum fines, nitrates, sulfates, safety hazards, packaging issues, contamination of any kind. The results of the material inspection may be subject to a load rejection or if agreed upon, the material may be downgraded. Issues noted during inspection will be photographed and documented to the shipper.

During inspection, a determination will be made as to whether the material meets the purchase specification. If the load is determined to meet expectations, no deduction will be made regarding contamination.

Items that will be subject to immediate rejection of the entire load if found during the inspection include, but are not limited to: butane lighters, aerosol cans, hypodermic needles, live ammunition, explosives, gasoline, propane bottles or other gas cylinders or bottles, medical waste / infectious materials, radioactive material, PCB's, mercury, asbestos, Freon, poisons, acids, fertilizer, rodents, excessive corrosion, oxidizers, flammable liquids, closed containers, crimped tubing, lead paint and other questionable items. The presence of these items poses a safety hazard to personnel and is not debatable.

10.3 Radioactive or Hazardous Material Detection

Material delivered to Logan Aluminum and found to be contaminated by radiation will be handled according to Logan policy. Any material triggering either of the two Logan radiation detectors will be rejected. Scrap, raw materials or packaging must not contain or be contaminated with hazardous material. TAA/Logan will have the right to revoke the acceptance of the material at any time. All costs and liability associated with radioactive material will be the responsibility of the supplier.

If radiation is present, the truck must remain on site while a US DOT SP-10656 form is completed by a Logan Aluminum ESS Representative. Upon completion, the form will be submitted to the necessary members of the US DOT.

An individual from the US DOT will then issue the permit US DOT SP-10656 for the carrier to return the load to the point of origin. The permit must be placed on the outside of the trailer. A copy of the US DOT SP-10656 permit will also be given to the driver in case of any damage caused to the original during transit.

Logan personnel will obtain the necessary permit for the shipment to leave plant-site, ensuring that regulatory requirements for the state of Kentucky have been met.

Once the shipment has left the plant, Logan/TAA is no longer liable, and it is the full

OPS Specification Page 9 of 11

responsibility of the carrier/supplier to meet any other regulatory requirements imposed by other states.

11. Trucks – Expectations and Procedures


11.1 Prep

Drivers must exit the cab, give their keys to Logan personnel, and chock the wheels of their trailer.

11.2 Driver Safety

Driver must (a) stay in an area designated by Logan personnel and (b) wear "approved PPE" at all times.

Approved PPE: Safety Glasses, Hard Hat, Long Pants, Long Sleeve Shirt, Closed Toed Shoes, and High Visibility Clothing. If any of this is not worn when arriving at any dock, it will result in automatic rejection of the LOAD.



OPS Specification Page 10 of 11

- Drivers must check in at Truck Processing with correct unload number and paperwork upon arrival.
- Drivers for all Inbound Deliveries to Logan Aluminum will leave their Driver's License at the Gatehouse upon check in. The Driver's License will be returned once the trucks have been correctly out-processed.
- Truck drivers will be instructed by Truck Processing Attendants of plant rules and required PPE. After being checked-in drivers will be sent to the truck staging area to wait for unloading.
- Truck drivers will wait at staging area with load secured. Operators will direct drivers to the designated area for unloading.
- Drivers are required to wear proper PPE when out of truck unstrapping load.
- If driver must get on trailer to unstrap load, safety rails must be attached to trailer. Safety rails are located at Metal Control, Hotmill unloading area, and Tarping areas.
- All drivers must chock the wheels of their trailer, before the unloading operator will start unloading/loading process.
- All drivers must give ignition key(s) to the unloading operator who will maintain possession of the key(s) until the unloading/loading process has been completed.
- Forklift operator will not start unloading trailer until all straps and/or chains are rolled up and/or put away.
- All drivers and passengers must remain OUT OF THEIR TRUCK and stay in the designated waiting areas provided by Logan Aluminum until the unloading/loading process has been completed.
- Absolutely NO cans, bottles, or butane lighters allowed onsite.
- All drivers are responsible for cleaning/sweeping out their own trailers into designated area provided by Logan Aluminum.
- No one other than Logan Aluminum personnel allowed on the dock areas at any time.
- When unloading is complete driver will be instructed how to exit to the outbound scales.
- ANY INDIVIDUALS THAT DO NOT FOLLOW LOGAN ALUMINUM SAFETY REQUIREMENTS
 WILL BE REQUESTED TO LEAVE THE PROPERTY IMMEDIATELY.

11.4 Van Trailer - Expectations for Vans During Delivery

- 1. The minimum height requirement is 105 inches.
- 2. All vans must have floors in good condition. Any vans found to have unsafe floor conditions will not be unloaded.
- 3. Material must be braced or loaded in a manner to prevent material shifting. If the material has shifted it will not be unloaded if determined to be unsafe to the operator or damage to the trailer may occur.
- 4. Sufficient spacing must be maintained between the material and the roof/sides of the trailer. Material packed or wedged into the trailer will not be unloaded unless the trucking company or driver signs a waiver releasing Logan and Logan personnel of all liability.
- 5. Trucks must remain in line near the truck scale until called for unloading. Trucks must not proceed to the unloading area without permission of the Logan unloading personnel.
- 6. Drivers must follow all safety rules communicated to them when at the gatehouse. Drivers must stay with their truck. Drivers may enter the Recycle Receiving office but must not enter any production areas.
- 7. Dunnage must not be left at Logan and must leave with the truck.
- 8. Logan personnel will not be responsible for sweeping out trailers.

OPS Specification Page 11 of 11